



Spec No.: DS30-2001-186 Effective Date: 08/06/2013

Revision: C

LITE-ON DCC

RELEASE

BNS-OD-FC001/A4



LITEON® LITE-ON TECHNOLOGY CORPORATION

Property of Lite-On Only

LED DISPLAY

LTC-5623JD **DATA SHEET**

| ITEM | DESCRIPTION | ISSUER | DATE |
|------|---|---------|------------|
| 1 | New Spec. | Reo Lin | 03/23/2011 |
| 2 | Modify Operating Temperature Range and Storage Temperature Range in Page 5 and 6 (This request from customer) | Reo Lin | 07/19/2013 |
| | | | |
| | | | |
| | | | |
| | | | |
| | | | |
| | | | |

PART NO.: LTC-5623JD PAGE: 1 of 6



LITEON ** LITE-ON TECHNOLOGY CORPORATION

Property of Lite-On Only

FEATURES

- *0.56 inch (14.2 mm) DIGIT HEIGHT.
- *CONTINUOUS UNIFORM SEGMENTS
- *LOW POWER REQUIREMENT.
- *EXCELLENT CHARACTERS APPEARANCE.
- *HIGH BRIGHTNESS & HIGH CONTRAST.
- * WIDE VIEWING ANGLE.
- * SOLID STATE RELIABILITY.
- *CATEGORIZED FOR LUMINOUS INTENSITY.
- *LEAD-FREE PACKAGE(ACCORDING TO ROHS)

DESCRIPTION

The LTC-5623JD is a 0.56 inch (14.2 mm) digit height quadruple digit seven-segment display. This device utilizes AlInGap Hyper Red LED chips, which are made from AlInGap on a non-transparent GaAs substrate, and has a gray face and white segments.

DEVICE

| PART NO. | DESCRIPTION | | | |
|-------------------|------------------|--|--|--|
| AlInGap Hyper Red | Common Anode | | | |
| LTC-5623JD | Rt. Hand Decimal | | | |

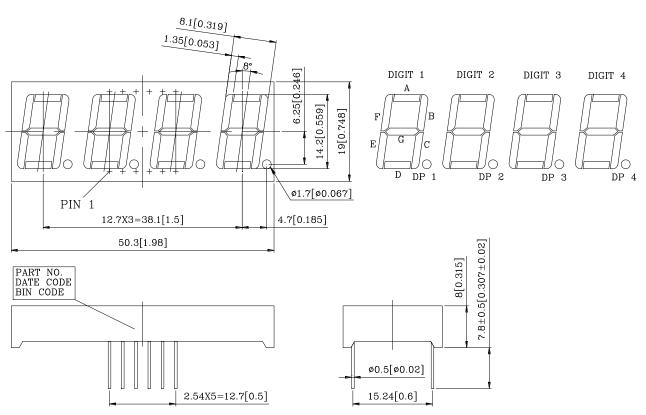
PAGE: 2 of 6 PART NO.: LTC-5623JD



LITE-ON TECHNOLOGY CORPORATION

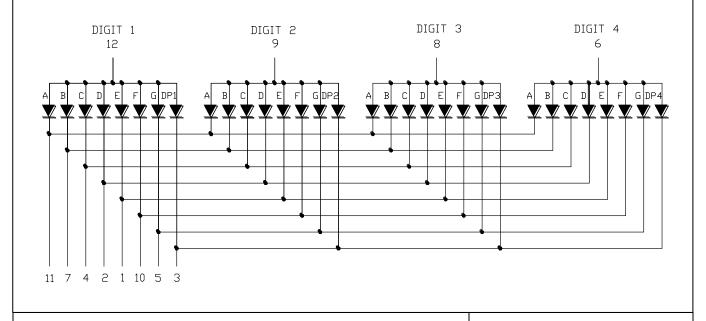
Property of Lite-On Only

PACKAGE DIMENSIONS



NOTES: 1.All dimensions are in millimeters. Tolerances are \pm 0.25 mm (0.01") unless otherwise noted. 2.Pin tip's shift tolerance is +/- 0.4 mm.(suggest mother board pin hole ψ 1.0 mm)

INTERNAL CIRCUIT DIAGRAM



PAGE:

3 of 6

BNS-OD-C131/A4

PART NO.: LTC-5623JD



LITEON® LITE-ON TECHNOLOGY CORPORATION

Property of Lite-On Only

PIN CONNECTION

| NO. | CONNECTION | | |
|-----|----------------------|--|--|
| 1 | CATHODE E | | |
| 2 | CATHODE D | | |
| 3 | CATHODE D.P. | | |
| 4 | CATHODE C | | |
| 5 | CATHODE G | | |
| 6 | COMMON ANODE DIGIT 4 | | |
| 7 | CATHODE B | | |
| 8 | COMMON ANODE DIGIT 3 | | |
| 9 | COMMON ANODE DIGIT 2 | | |
| 10 | CATHODE F | | |
| 11 | CATHODE A | | |
| 12 | COMMON ANODE DIGIT 1 | | |

PART NO.: LTC-5623JD PAGE: 4 of 6



LITEON® LITE-ON TECHNOLOGY CORPORATION

Property of Lite-On Only

ABSOLUTE MAXIMUM RATING AT Ta=25°C

| PARAMETER | MAXIMUM RATING | UNIT | | |
|--|-----------------|-------|--|--|
| Power Dissipation Per Segment | 70 | mW | | |
| Peak Forward Current Per Segment (1/10 Duty Cycle, 0.1ms Pulse Width) | 90 | mA | | |
| Continuous Forward Current Per Segment | 25 | mA | | |
| Derating Linear From 25°C Per Segment | 0.28 | mA/°C | | |
| Operating Temperature Range | -35°C to +105°C | | | |
| Storage Temperature Range | -35°C to +105°C | | | |
| Solder Temperature: max 260°C for max 3sec at 1.6mm[1/16inch] below seating plane. | | | | |

ELECTRICAL / OPTICAL CHARACTERISTICS AT Ta=25°C

| PARAMETER | SYMBOL | MIN. | TYP. | MAX. | UNIT | TEST CONDITION |
|--|--------|------|------|------|------|----------------------|
| Average Luminous Intensity | Iv | 320 | 700 | | μcd | I _F =1mA |
| Peak Emission Wavelength | λρ | | 650 | | nm | I _F =20mA |
| Spectral Line Half-Width | Δλ | | 20 | | nm | I _F =20mA |
| Dominant Wavelength | λd | | 639 | | nm | I _F =20mA |
| Forward Voltage Per Segment | | | 2.1 | 2.6 | V | I _F =20mA |
| Reverse Current Per Segment ⁽²⁾ | Ir | | | 100 | μΑ | V _R =5V |
| Luminous Intensity Matching Ratio | Iv-m | | | 2:1 | | I _F =1mA |

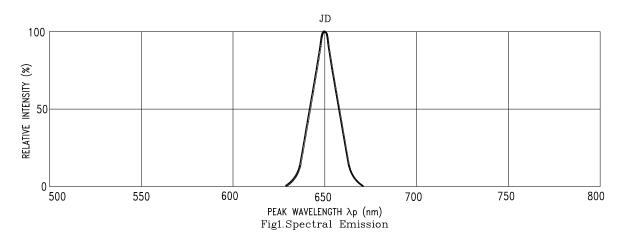
Note:

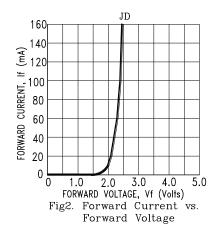
- 1.Luminous intensity is measured with a light sensor and filter combination that approximates the CIE (Commision Internationale De L'Eclairage) eye-response curve.
- 2.Reverse voltage is only for IR test. It can not continue to operate at this situation.

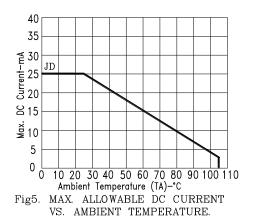
PART NO.: LTC-5623JD PAGE: 5 of 6

TYPICAL ELECTRICAL / OPTICAL CHARACTERISTIC CURVES

(25°C Ambient Temperature Unless Otherwise Noted)







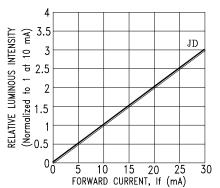
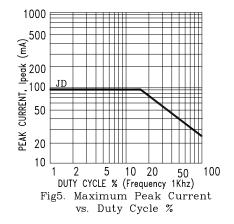


Fig3. Relative Luminous Intensity vs. DC Forward Current



NOTE: JD=AlInGaP HYPER RED

PART NO.: LTC-5623JD PAGE: 6 of 6